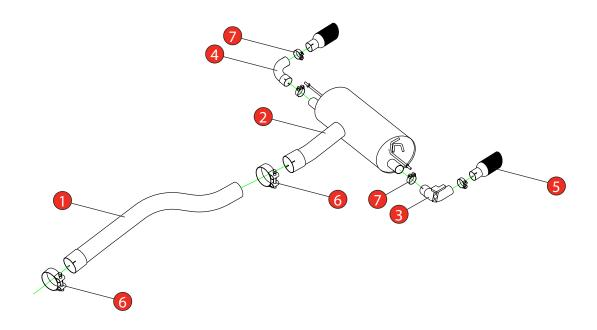




Car	BMW M140i GPF Model	Part No.	SBMS082CF
Year	2018-2019	Fit Kits	363FK
Notes	Where not supplied use original fittings. Valve requires O.E motor, See instructions on following page. Original system requires cutting.	Features	Pipe Diameter:- 80mm


Estimated Fitting Time: 1 Hours 30 Minutes



NO.	PART NO.	DESCRIPTION	QTY	
1	809BM	Link Pipe	1	
2	730BM	Rear Silencer	1	
3	750BM	L/H Trim Connecting Pipe With Valve	1	
4	751BM	R/H Trim Connecting Pipe	1	
5	Z023.10159	Carbon Fibre Ø100mm Ascari Trim	2	
Fit Kit				
6	Z016.10069	79 - 85mm H/D Clamp	2	
7	Z016.10064	63 - 68mm H/D Clamp	4	

E-MARK	N/A
DATE	26/11/20
ISSUE	00
AUTHORISED	M.Ydlibi

NOTE: ENSURE SCORPION SYSTEM IS CLEAR OF MOVING PARTS AND ALL ORIGINAL FUNCTIONS WORK CORRECTLY.





## **SCORPION // FITTING INSTRUCTIONS**





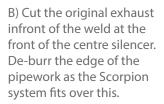
Car	BMW M140i GPF Model	Part No.	SBMS082CF
Year	2018-2019	Fit Kits	363FK
Notes	Where not supplied use original fittings. Valve requires O.E motor, See instructions on following page. Original system requires cutting.	Features	Pipe Diameter:- 80mm

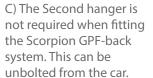
Estimated Fitting Time: 1 Hours 30 Minuets

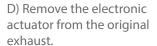












E) On the scorpion product fit the fixing bow into the valve and use the actuator to secure the bow in place.

F) Use the M6 bolts and washers to fasten the actuator to the valve ensuring the two straights on the fixing bow fit between the grooves on both of the posts.





















