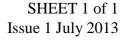
Part No's. ZTY43512



<u>Toyota GT86</u> <u>Stainless Steel Sports Lower Grille</u>

Kit Contents: -


zun sport


- 1. off Lower Grille
- 3. off Retaining Brackets
- 3. off M4 x 30mm Cap Screws
- 4. off No6 x ³/₄ Screws



Lower Mesh Grille Fitting Instructions

- 1. Fit masking tape around the apertures to protect the paintwork while fitting (fig 1).
- 2. Offer the grille to aperture and guide the three retaining brackets through the existing aperture (fig 2).
- 3. Hold the grille in place and tighten the retaining brackets making sure the grille stays central in the aperture.(use a screw driver through the mesh to hold the retaining brackets in place (fig 3).
- 4. Once the grille is tightly in place and central, screw the four No6 x $\frac{3}{4}$ screws through the locating diamonds on the grille (fig 4).
- 5. Remove the tape and the grilles are now complete.





THANK YOU FOR CHOOSING A ZUNSPORT PRODUCT.